Residential Mortgage Survey Results of Survey for July 2020

(Value in HK\$ million)

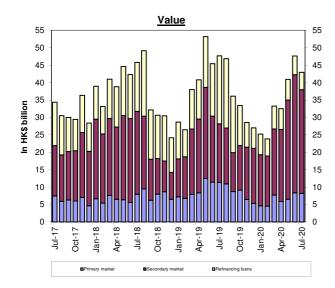
1.	New applications received during the month	<u>Jul 2020</u>	<u>Jun 2020</u>
	a. Number	13,246	13,829
	(M-o-M % change)	(-4.2%)	(-7.9%)
2.	New loans approved during the month		
	a. Value	42,959	47,626
	(M-o-M % change)	(-9.8%)	(16.3%)
	b. Number	9,019	10,032
	(M-o-M % change)	(-10.1%)	(14.7%)
	c. Average size	4.76	4.75
	d. Loan-to-value ratio (%)	58.3	58.3
	e. Contractual life (months)	330	331
	f. Loans associated with co-financing schemes		
	- Value	670	704
	- Number	110	118
	g. Type of property transaction		
	Value		
	- Primary market	8,209	8,379
	- Secondary market	29,748	33,909
	- Refinancing	5,002	5,339
	Number		
	- Primary market	1,628	1,760
	- Secondary market	5,976	6,808
	- Refinancing	1,415	1,464
	h. New loans approved during the month but not yet drawn		
	- Value	37,793	42,212
	- Number	7,766	8,709
3.	New loans drawn down during the month		
	a. Value	31,410	29,268
	(M-o-M % change)	(7.3%)	(23.8%)
	b. Number	6,806	6,902
	(M-o-M % change)	(-1.4%)	(22.8%)

		<u>Jul 2020</u>	<u>Jun 2020</u>
4.	Outstanding loans		
	a. Value	1,528,002	1,514,910
	(M-o-M % change)	(0.9%)	(0.9%)
	(Y-o-Y % change)	(8.2%)	(8.7%)
	b. Loans associated with co-financing schemes		
	Government-funded schemes:		
	- Value	3,183	3,200
	- Number	4,127	4,184
	Schemes offered by the private sector:		
	- Value	27,929	28,006
	- Number	6,365	6,395
	c. Delinquency ratio (%)		
	- More than 3 months	0.04	0.04
	- More than 6 months	0.02	0.02
	d. Rescheduled loan ratio (%)	0.00	0.00
5.	Loans written off		
	a. Value of loans written off during the month	0	0
	b. Loans written off over the past 12 months		
	- Value	0	0
	- As % of the average outstanding loans	*	*
6.	Interest rates on new loans approved during the month		
	 a. With reference to Hong Kong Interbank Offered Rate (HIBOR) 	91.6%	92.2%
	b. With reference to Best Lending Rate (BLR)	5.1%	4.7%
	c. Fixed rate	0%	0%
	d. Others	3.2%	3%
	* less them 0.0E9/		

* less than 0.05%

Notes: Figures may not add up to total due to rounding.

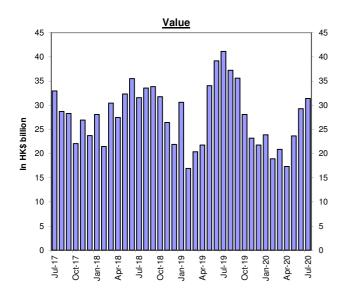
Residential Mortgage Loans in Hong Kong

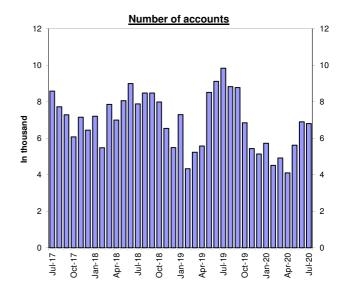


Number of accounts 14 14 12 12 10 10 In thousand 8 8 6 6 4 4 2 2 0 0 Jul-17 Oct-17 Jul-18 Oct-18 Apr-19 Jul-19 Oct-19 Apr-20 Jul-20 Jan-18 Apr-18 Jan-19 Jan-20 Primary market Secondary market Refinancing loans

New Loans Approved During the Month

New Loans Drawn Down During the Month





Residential Mortgage Survey

Notes to Annex

- 1. **Residential mortgage loans** (RMLs) of the authorized institutions covered in this survey represent about 99% of the banking sector.
- 2. **RMLs** in this survey are loans (including refinancing loans) to private individuals for the purchase of residential properties, including uncompleted units, but other than those properties under the Home Ownership Scheme, the Private Sector Participation Scheme and the Tenants Purchase Scheme.
- 3. **New loans approved** are mortgage loans approved during the surveyed month. The loans can either be drawn down in the same month or in the following months. Loans that are approved but not yet drawn, which have implications for the amount of gross new loans made in the following months, are shown under the item "New loans approved during the month but not yet drawn".
- 4. **Delinquency ratio** is measured by a ratio of total amount of overdue loans to total outstanding loans.
- 5. **Rescheduled loan ratio** is measured by a ratio of total amount of rescheduled loans to total outstanding loans.
- 6. Co-financing schemes refer to those schemes that involve the provision of topup finance by property developer(s) or other co-financier(s) in addition to mortgage loans advanced by authorized institutions. For loans associated with co-financing schemes, only the portion of loans advanced by reporting institutions is included in this survey.
- 7. Average loan-to-value ratio and average contractual life for new loans approved during the surveyed month are average figures weighted by the amount of new loans approved during the surveyed month by individual reporting institutions.
- Loans written off over the past 12 months as a percentage of the average outstanding loans is calculated as: total value of loans written off during the past 12-month period as a percentage of the average outstanding loan value over the 12-month period [i.e. (opening + closing) ÷ 2].