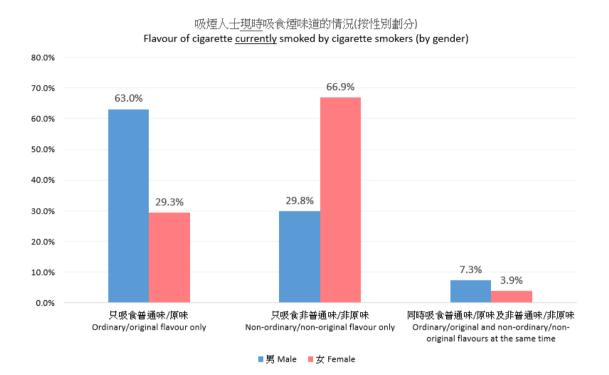
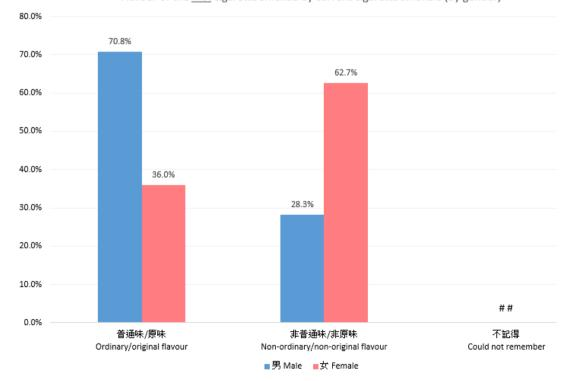
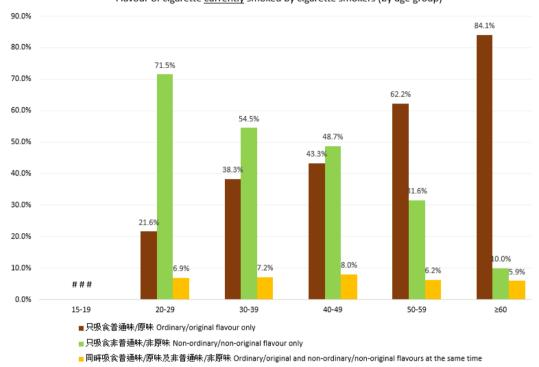
Annex III

Flavours of conventional cigarettes currently and first smoked by smokers (by age group and gender)



現時吸煙人士<u>首次</u>吸食加味煙的情況 (按性別劃分) Flavour of the <u>first</u> cigarette smoked by current cigarette smokers (by gender)





吸煙人士<u>現時</u>吸食煙味道的情況(按年齡組別劃分) Flavour of cigarette <u>currently</u> smoked by cigarette smokers (by age group)

100.0% 92.7% 90.0% 80.0% 70.7% 68.7% 70.0% 60.0% 53.3% 50.8% 47.9% 50.0% 44.0% 40.0% 28.4% 26.7% 30.0% 20.0% 6.5% 10.0% ## 0.0% 15-19 20-29 30-39 40-49 50-59 ≥60 ∎普通味/原味 ■非普通味/非原味 Ordinary/original flavour Non-ordinary/non-original flavour

現時吸煙人士<u>首次</u>吸食加味煙的情況 (按年齡組別劃分) Flavour of the <u>first</u> cigarette smoked by current cigarette smokers (by age group)

Figure is not released due to relatively large sampling error

Note: Non-ordinary/original flavours refer to flavours including menthol flavours, menthol and fruit flavours, fruit flavours, spice flavours (e.g. cinnamon, clove, etc.), sweet flavours (e.g. caramel, vanilla, coke, etc.), alcohol flavours, etc.